2017/2018

Global Resources Report

Government and Philanthropic Support for Lesbian, Gay, Bisexual, Transgender, and Intersex Communities



THE 2017-2018 GLOBAL RESOURCES REPORT ANALYZES DATA FROM:

800

Foundations, NGO Intermediaries, and Corporations Donor Governments and Multilateral Agencies **19,764** Grants

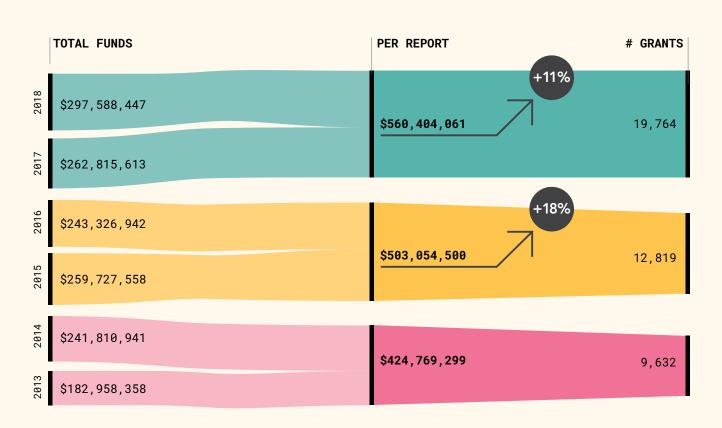


Total Funds

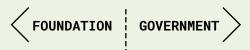
Over the two-year period of 2017 and 2018, global philanthropic funding for lesbian, gay, bisexual, transgender and intersex issues totaled more than

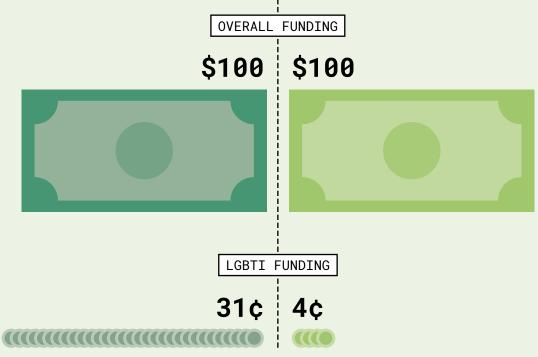
\$560 million

GLOBAL LGBTI FUNDING, BY YEAR

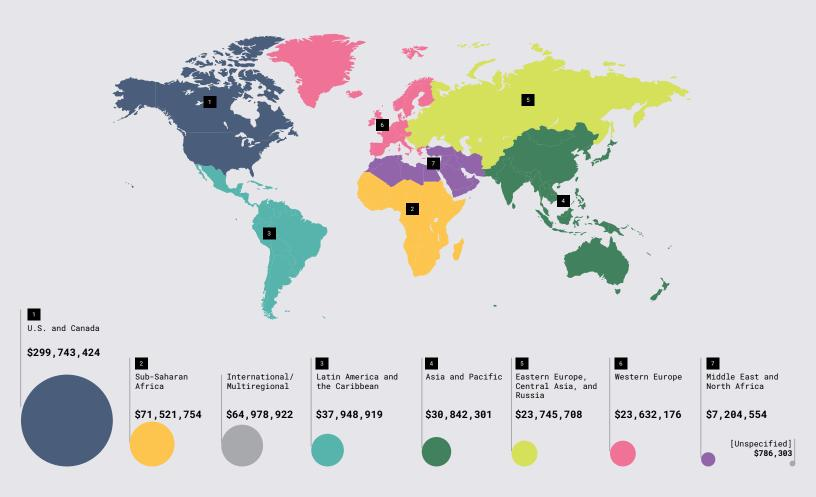


In 2017–2018, global LGBTI foundation funding made up less than 31 cents out of every \$100 of overall global foundation funding, or .31 percent. In the same two years, global LGBTI funding from donor governments again made up less than 4 cents out of every \$100 of international development efforts and assistance, or .04 percent.

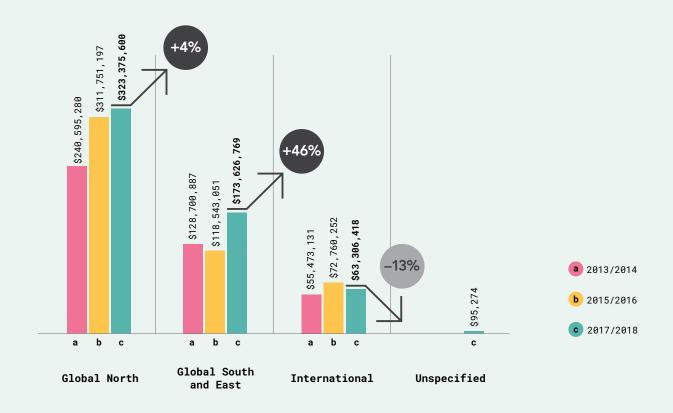




LGBTI FUNDING, BY GEOGRAPHIC FOCUS AND WORLD REGION (2017-2018)

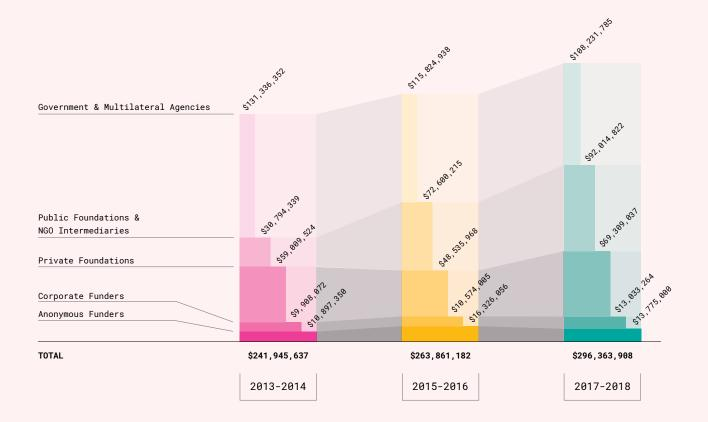


LGBTI FUNDING, BY GLOBAL FOCUS (2013-2018)



SOURCES OF LGBTI FUNDING, BY FUNDER TYPE (2013-2018)

NOTE: In this chart, funds awarded for the purposes of regranting are included and funding focused on the United States is excluded.



globalresourcesreport.org